

XEFR-10EU-ELLV

Project	
Item	
Quantity	
Date	

Model

BAKERLUX SHOP.Pro™ LED



Energy efficiency 27.1 kWh/day - 0 kg CO₂/day*

*More details on the last page.



Convectio	n oven	Electric		
10 trays 6	00x400	Hinge on the right side		
Control panel with 7-segment display				
Manual opening				
Voltage:	380-415V 3N~ / 220-240V 3	~		

Description

Convection oven with humidity and 2 programmable fan speeds. Easy-to-use oven, ideal for baking breakfast and snack products, in particular pastry and frozen bakery ones. The digital panel allows the storage of 99 programs with 3 cooking steps plus preheating, 12 of which with immediate access. Rounded stainless steel chamber to facilitate cleaning and ensure maximum hygiene.

Standard cooking features Programs

• 99 Programs

Manual cooking

- Temperature: 30 °C 260 °C
- Up to 3 cooking steps
- Humidity set by 20%

Advanced and automatic cooking features Unox Intensive Cooking

- DRY.Plus: rapidly extracts humidity from the cooking chamber
- STEAM.Plus: creates instant humidity
- AIR.Plus: multiple fans with reverse gear and 2 speed settings

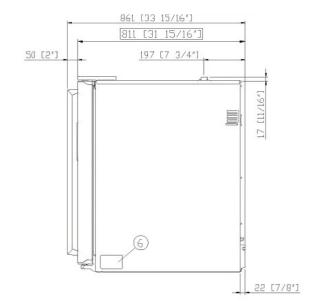
Key features

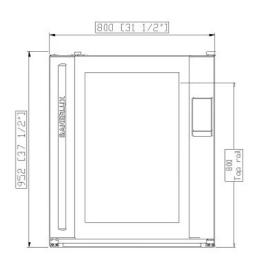
- Baking chamber made of high-resistance AISI 304 stainless steel with rounded edges
- Double glass
- Baking chamber lighting through LED lights embedded in the door
- Baking chamber with L-shaped rack rails
- 2-speed fan system and high-performance circular heating elements

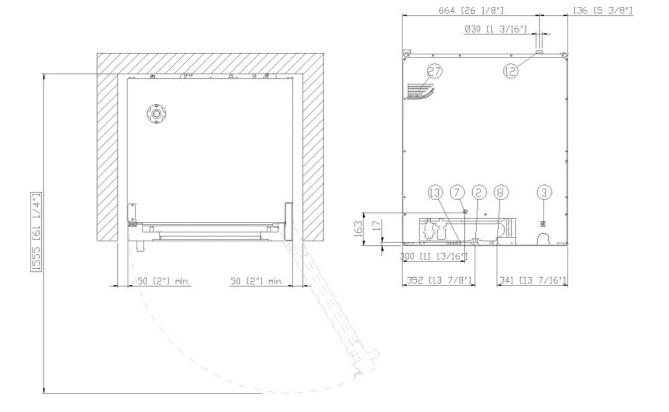




XEFR-10EU-ELLV







Dimensions and weight

Width	800 mm
Depth	811 mm
Height	952 mm
Net weight	96 kg
Tray pitch	75 mm

Connection positions

2	Terminal board power supply
3	Unipotential terminal
6	Technical data plate
7	Safety thermostat
8	3/4" female NPT water inlet
12	Hot fumes exhaust chimney

- **13** Accessories connection
- 27 Cooling air outlet



XEFR-10EU-ELLV

Electrical power supply

STANDARD

STANDARD	
Voltage	380-415 V
Phase	~3PH+N+PE
Frequency	50 / 60 Hz
Total power	15.5 kW
Max Amp draw	26 A
Required breaker size	32 A
Power cable requirements*	5G x 4 mm^2
Plug	NOT INCLUDED
OPTION A	
Voltage	220-240 V
Phase	~3PH+PE
Frequency	50 / 60 Hz
Total power	15.5 kW
Max Amp draw	39.5 A
Required breaker size	40 A
Power cable requirements*	4G x 6 mm^2
Plug	NOT INCLUDED
+D	

^{*}Recommended size - observe local ordinance.

Energy efficiency

Consumption

CO₂ emission

**The estimate includes only direct emissions produced by the oven. Indirect emissions can be reduced to zero by choosing to purchase energy from renewable sources.

Estimate based on daily use of the oven (300 days/year):

6 light loads of roast chickens (loaded at 20%), 1 full load of roast potatoes, 3 full loads cooking with steam 2 hours in an empty oven at 180 $^{\circ}\text{C}.$

Estimated assuming the following weekly washing programs (42 weeks/year):

1 long wash, 1 medium wash.

Accessories

- Ventless hood: steam condensing hood
- Waterless hood: filters odours and absorbs latent heat coming out of the cooking chamber without using water
- **DECKTOP:** traditional baking on stone, convection baking and combi cooking
- LIEVOX: Proofer equipped with sensors capable to control and intervene automatically on the leavening process
- **Stand:** the multifunctional support ideal for storing trays safely and placing your oven at the perfect height to work
- Baking Essentials: special trays
- SPRAY&Rinse: Practical spray detergent to manually clean all kinds of oven. It degreases and removes all kind of dirt
- PURE: resin-based filtering system that eliminates from the water all substances that contribute to the formation of limescale inside the oven cooking chamber
- XUC154

Water Supply

USING A WATER SUPPLY THAT DOES NOT MEET UNOX'S MINIMUM WATER QUALITY STANDARDS WILL VOID ANY WARRANTY.

It is the responsibility of the purchaser to ensure that the incoming water supply is compliant with the listed specifications through adequate treatment measures.

Drinking water inlet: 3/4" NPT*, line pressure: Line pressure: 22 to 87 psi; 1.5 to 6 Bar (29 psi; 2 Bar recommended)

Inflow water specifications

Free chlorine \leq 0.5 ppm

Chloramine \leq 0.1 ppm

pH 7 - 8.5

Electrical conductivity \leq 1000 μ S/cm

Total hardness \leq 8° dH

Chlorides \leq 25 ppm

To avoid the formation of limescale the incoming water must have total hardness < 8°dH.

Installation requirements

Installations must comply with all local electrical systems, particularly as for minimum wire gauge required for field connection, hydraulic and ventilation supply. Exhaust and fume analysis must be performed in case of gas ovens.

Register to DDC Service to access data and product specifications.